





LANDAUER®



Trusted for the measurements that matter.

Fluke Biomedical leads the world in the design and manufacture of biomedical test and simulation products. Reliability, accuracy and quality are the foundation of our company and products. Empowering you to focus on protecting lives is our goal.

Innovative design from customer feedback

At Fluke Biomedical, we strive to lead our market segments through creative solutions and ongoing improvement of current offerings. Our multi-functional product development teams are comprised of experts in mechanics, electronics, software, systems, engineering, service and manufacturing technology. This expertise, coupled with intensive customer research, called "voice of customer" helps us develop the devices that address your current and future testing needs. In addition to our VOC research, we actively participate in a wide range of industry associations, conferences and speaking events. We pay careful attention to evolving trends in the industry, applications and what is being asked of you.

Customer satisfaction demanded

When you invest in the best products, you deserve the best support. We have several worldclass service centers, including the world's largest commercial medical testing device laboratory. Our service centers are extremely versatile and can service over 1.000 different models. With extensive experience in full-asset management, our highly-accredited program is equipped to give you OEM firmware and product updates that can't be found elsewhere; NISTtraceable calibration, 90-day warranty on repairs and fast turnaround from their state-ofthe-art facilities.

High standards for quality assurance

Our employees are committed to maintaining the high quality of our products and services. We solicit customer input on quality and product features and then design, validate, manufacture and service these to requirements. We show an ongoing commitment to quality through the continuous improvement process required by our internationally recognized ISO 9001 and ISO 13485 Quality System registration.



About Fluke Corporation

Fluke Biomedical is a division of Fluke Corporation. Fluke Corporation is the world leader in the manufacture, distribution, and service of electronic test tools and software and is a wholly owned subsidiary of Fortive Corporation (*NYSE: FTV)





Featured products catalog

Contents



Biomedical test and measurement



















Imaging and therapy quality assurance



Radiation safety

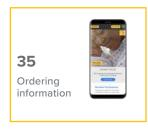




Service, calibration and misc.







For a complete listing of Fluke Biomedical products and services, please visit our website at www.flukebiomedical.com.

New products



RaySafe 452 Survey Meter and VT900A Gas Flow Analyzer + VAPOR Anesthesia Tester



RaySafe 452 Survey Meter

One device. Endless possibilities.

Spend more time on measurements and less time on settings. Just turn on the instrument and within a few seconds you are ready to measure. The RaySafe 452 does not require any corrections or manual settings, letting you focus on radiation protection rather than set-up.

The intuitive interface shows all parameters in one view. All measurement data is stored automatically, and the included PC software RaySafe View provides easy data transfer for further analysis and data storage.

One device for every situation means less to carry, learn and administrate. That equals less expense, more efficiency and time savings.



VT900A Gas Flow Analyzer + VAPOR Anesthesia Tester

The VT900A + VAPOR is designed to efficiently and reliably perform a full anesthesia machine PM, from ventilators to vaporizers.

The VAPOR Anesthesia Tester is an accessory to the VT900A that expands your testing capability to vaporizers. VAPOR automatically detects the 5 major anesthetic agents, CO2 and N2O, and identifies them by their international color code for easy identification - no effort on your part.



ProSim vital signs simulator family Comparison guide





		0000000000			版理 ·	EM Ô	The state of the s
Functions	ProSim 8 + SPOT	ProSim 8	ProSim 4, ProSim 3, SPOT Light	ProSim 4	ProSim 3	ProSim 2	SPOT Light
ECG simulation	•	•	•	•	•	•	
Arrhythmia waveform selection	50+	50+	43	43	43	43	
Respiration simulation	•	•	•	•	•	•	
IBP simulation (channels)	2	2	4	1	4	2	
Temperature	•	•	•		•	•	
NIBP simulation	•	•	•	•			
Manometer (pressure meter)	•	•	•	•			
Leak test	•	•	•	•			
Pressure relief test	•	•	•	•			
Fetal ECG/IUP simulation	•	•			•		
Cardiac output	•	•	•		•		
Rainbow SET (Masimo) test	•						
Optical SpO ₂	•		•				•
Features							
Multi-parameter simulation	•	•	•	•	•	•	
Presets, auto sequences	•	•					
Multi-language	•	•	•	•			•
PC control software(Ansur)	•	•					
Direct data saving and printing	•	•					
Barcode scanning	•	•					
Wireless control	•	•					
Remote operation	•	•			•	•	
Communication	USB, wireless	USB, wireless	USB	USB	USB	USB	USB
Display	LCD color	LCD color	Touchscreen	Touchscreen	LCD gray	LCD gray	LCD gray
Battery life	9 hours	9 hours	4 hours	4 hours	8 hours	8 hours	10 hours

ProSim 8

Vital Signs Simulator





The 8-in-1 ProSim 8 Vital Signs Simulator offers fast and comprehensive preventive maintenance (PM) testing for your entire patient monitor fleet. Designed to get you in and out of most PM locations in minutes, this multifunction simulator tests ECG (including fetal ECG and arrhythmias), respiration, temperature, IBP, cardiac output/ cardiac catheterization, NIBP, SpO₂, and is the premier SpO2 simulator to test Rainbow multiwavelength waveforms (with optional ProSim SpO2 Test Module). Featuring specialized stay-connected ECG posts for secure lead connections, physiologicallysynchronized pulses across all parameters, and customizable patient pre-sets and autosequences, the ProSim 8 provides unbeatably fast and easy complete monitor testing.

ProSim SpO2 Test Module is an optional accessory

Specifications

Normal-sinus-rhy	thm wavefor	m		
Normal sinus rhythm	12-lead configuration with independent outputs referenced to right leg (RL). Output to 10 universal ECG jacks, color-coded to AHA and IEC standards			
High-level output	0.5 V/mV ± 5	% of the ECG amplitude setting available on a BNC connector		
Amplitude	0.05 mV to 0	0.5 mV (0.05 mV steps); 0.5 mV to 5 mV (0.25 mV steps)		
ECG rate	10 BPM to 36	60 BPM in 1 BPM steps		
ECG waveform selection	Adult (80 ms	Adult (80 ms) or pediatric (40 ms) QRS duration		
ST-segment eleva- tion		only0.8 mV to +0.8 mV (0.1 mV steps). eps: +0.05 mV and -0.05 mV		
Pacemaker wavet	form			
Pacer pulse	Amplitude 0 (off), ± 2 , ± 4 , ± 6 , ± 8 , ± 10 , ± 12 , ± 14 , ± 16 , ± 18 , ± 20 , ± 50 , ± 100 , ± 200 , ± 500 , and ± 700 mV for lead II (reference lea			
Pacer pulse width	0.1 ms, 0.2 m	s, 0.5 ms, 1ms, and 2 ms ± 5 %		
Paced arrhythmias	Atrial 80 BPM			
	Asynchronous 75 BPM			
	Demand with frequent sinus beats			
	Demand with occasional sinus beats			
	Atrio-ventricular sequential			
	Noncapture (one time)			
	Nonfunction			
Arrhythmia				
Baseline NSR	80 BPM			
PVC focus	Left focus, standard timing (except where specified)			
Supraventricular arrhythmia	Atrial fibrillation (coarse or fine); atrial flutter; sinus arrhythmia; missed beat (one time); atrial tachycardia; paroxysmal atrial tachcardia; nodal rhythm; and supraventricular tachycardia			
Premature arrhythmia	Premature atrial contraction (PAC); premature nodal contraction (PNC); PVC1 left ventricular; PVC1 left ventricular, early; PVC1 left ventricular, R on T; PVC2 right ventricular; PVC2 right ventricular, early; PVC2 right ventricular, R on T; and multifocal PVCs			
Ventricular arrhythmia	PVCs 6, 12, or 24 per minute; frequent multifocal PVCs; bigeminy; trigeminy; multiple PVCs (one-time run of 2, 5, or 11 PVCs); mono-ventricular tachycardia (120 to 300 BPM in 5 BPM steps); poly-ventricular tachycardia (5 types); ventricular fibrillation (coarse or fine); and asystole			

Key features

- All-in-one complete monitor testing
- Stay-connected ECG posts for easy/secure ECG snap and lead connections
- Custom SpO₂ r-curve for accurate testing of the latest oximetry technologies
- Static pressure linearity testing
- Repeatable NIBP simulation (± 2 mm Hg) for dynamic pressure repeatability testing
- Physiologically synchronized pulses across all parameters
- Barcode scanning and direct data capture, printing functionality
- Onboard, customizable patient pre-sets and auto sequences
- Multi-language user interface
- Integrated, easily replaceable, long-life battery
- Wireless communication for remote PC control of test device, as well as data transfer and automated regulatory reporting*

*You must have Ansur Test Executive version 2.9.6 or greater on your PC to communicate with the product.

Optional accessories

2392199 CI-3 Cardiac Output Box 3408564 Mini-DIN to DIN IBP Adapter

3890640 NIBP Test Chamber 500 ML

4034627 Ansur Test Software ProSim 8 Plug-In

Cable kits

3984910 ProSim 8 Accessory Kit 3984922 HP/Philips Intellivue Cable Set

3984968 GE Marquette Eagle/ Dash/Solar Cable Set

3984946 ProSim 8 SpaceLabs Ultraview Cable set

3984979 Welch Allyn/Propaq

Cable Set 3984993 Drager Infinity Cable Set

3985009 ProSim 8 Nihon Kohden Cable Set

ProSim 8





cond-, or third-degree heart block; and rig e pulseless arrest rhythms	Ventricular fibrillation (coarse), ventricular fibrillation (fine), unstable			
e puiseiess arrest rnythms	Ventricular fibrillation (coarse), ventricular fibrillation (fine), finstable			
	Ventricular fibrillation (coarse), ventricular fibrillation (fine), unstable polymorphic ventricular tachycardia			
ckable pulseless arrest rhythms	Asystole			
atic bradycardia	Sinus bradycardia (< 60 BPM) 2nd degree AV block, mobitz type I 2nd degree AV block, mobitz type II Complete/3rd degree AV block Right bundle branch block Left bundle branch block			
natic tachycardia: regular narrow-	Sinus tachycardia > 150 BPM			
tachycardia (QRS < 0.12 seconds)	Supraventricular Tachycardia			
atic tachycardia: regular wide-complex	Sinus tachycardia > 150 BPM			
dias (QRS ≥ 0.12 seconds)	Supraventricular tachycardia SVT with aberrancy			
tachycardia	Atrial fibrillation (coarse and fine), atrial flutter, unstable monomorphi ventricular tachycardia (120 BPM to 300 BPM), torsade de pointes/pomorphic ventricular tachycardia (long QT interval)			
to 0.5 mV (0.05 mV steps)				
5 mV (0.25 mV steps)				
60 BPM, with 60 ms pulse width				
0.125 Hz, 2 Hz, 2.5 Hz				
0.125 Hz, 2 Hz, 2.5 Hz				
0.05 Hz, 0.5 Hz, 1 Hz, 2 Hz, 5 Hz, 10 Hz, 25 Hz, 30 Hz, 40 Hz, 50 Hz, 60 Hz, 100 Hz, and 150 Hz				
n	Triangular pulse			
	30 BPM, 60 BPM, 80 BPM, 120 BPM, 200 BPM, and 250 BPM			
	30 BPM, 60 BPM, 80 BPM, 120 BPM, 200 BPM, and 250 BPM			
n	QT Interval 350 ms			
	T-Wave width 180 ms			
	T-Wave shape ½ sinewave			
	80 BPM			
Hz, muscular, baseline wander, respirati	on			
%, 100% of the normal sinus R-Wave for e	each lead			
L, LA, V1, V2, V3, V4, V5, V6				
o 240 BPM in 1 BPM steps				
at beginning, then varies with pressure				
Early deceleration, late deceleration and acceleration				
ds, bell-shaped pressure curve, from 0 m	mHg to 90 mmHg and returning to 0			
idependently settable with identical para	meters and are individually electrically isolated from all other signals			
5 (default) or 40 μV/V/mmHg				
-10 to +300 mmHg in 1 mmHg steps				
mmHg or Kpa				
um, right ventrical (RV), pulmonary artery	(PA), pulmonary artery wedge (PAW)			
S	Aortic, pulmonary valve and mitral valve			
adial artery, and left ventricle	5 % to 10 % multiplication			
	5 mmHg or 10 mmHg			
Right atrium, right ventrical (RV), pulmonary artery (PA), pulmonary artery wedge (PAW) Chambers Arterial, radial artery, and left ventricle 5% to 10% multiplication				

ProSim 4 with SPOT Light

Vital Signs Simulator and SpO₂ Functional Tester



The ProSim 4 Vital Signs Simulator offers quick and simple one-tap testing for patient monitor performance checks and trouble-shooting. Designed to get you in and out of most locations in 60 seconds, this quick-check device offers 12-lead ECG simulation, respiration, IBP and NIBP testing in the palm of your hand. Featuring specialized stay-connected ECG posts to ensure secure lead connections and no-hassle testing, the ProSim 4 is the perfect patient simulator for first-call patient monitor quality assurance and safety professionals.

The ProSim SPOT Light ${\rm SpO}_2$ Tester is the first comprehensive ${\rm SpO}_2$ tester to come in a handheld and easy-to-use device. It's lightweight and flexible with three custom presets specially designed to make it the fastest and easiest to use device on the market for pulse oximeter functional testing.



Specifications

Standard compliance	CE, CSA, C-Tick, RoHs
ECG rate	30 BPM, 60 BPM, 80 BPM, 90 BPM, 120 BPM, 150 BPM, 180 BPM, 210 BPM, 240 BPM, 270 BPM, 300 BPM, and 320 BPM
ECG accuracy	±1% of setting
Arrhythmia	11 waveforms
Respiration rate	0 (OFF), 10 BrPM to 100 BrPM in 10 BrPM steps
Accuracy baseline	±5%
Manometer (Pressure meter)	10 mmHg to 400 mmHg
Manometer resolution	0.1 mmHg (for display purposes)
Manometer accuracy	± (1% of reading + 1 mmHg)
Invasive blood pressure	One channel
Pressure accuracy	\pm (1% of setting + 1mmHg), dc excitation only
Temperature	0 °C (32 °F), 24 °C (75.2 °F), 37 °C (98.6 °F), 40 °C (104 °F)

Key features

ProSim4

- ProSim 4 is a multi-function tester offering 12-lead ECG, respiration, IBP and NIBP simulation
- Touchscreen interface
- One-tap testing for most performance tests and checks
- Easy quick-check patient monitor testing

SPOT Light

- SPOT Light preset programs test any combination of saturation, heart rate, perfusion, transmission, artifact noise, and r-curve in 15 seconds or less
- Small, portable and lightweight
- Rechargeable battery lasts 10 hours minimum
- · Signal strength indicator
- SpO2 saturation: 80 %, 85 %, 90 %, 95 %, 97 %, 98 %, 99 % and 100 %
- Heart rate: 30, 40, 60, 80, 90, 100, 120, 150, and 240 BPM
- Perfusion: 0.2 %, 2 % and 10 %
- Transmission: dark/thick, normal and light/thin
- Artifacts: respiration and ambient light
- R-curves: Nonin, Masimo, Nellcor, Nihon Kohden, Mindray, GE, Philips, BCI

Optional accessories

3984878 ProSim 4 Accessory Kit, includes: Unterminated IBP cable, HP-3 IBP cable, MQ-3 IBP cable, TK-1 IBP cable, Adult cuff Mandrel spacer block (3), Adult cuff Mandrel end block (2), Neonatal Mandrel, USB cable, Spare Battery pack, ECG Snap/ banana adapter

2392328 Neonatal Cuff Mandrel 2392370 Adult Cuff Mandrel End Blocks (2 needed)

2392381 Adult Cuff Mandrel Spacer Blocks (3 needed)

4026551 ECG Snap Adapter 4 mm and 3.2 mm ECG Banana Adapter Converter Modules (international only)

ProSim 2 and ProSim 3

Vital Signs Simulator













Don't need a comprehensive patient monitor tester? The ProSim 3 and ProSim 2 Vital Signs Simulators are clear choices for biomedical engineers and field service technicians that need a quality, portable device. Choose one of these modern vital signs simulators for preventive maintenance, troubleshooting and repair.

The ProSim 3 and 2 feature the perfect amount of features for testing in the field. We like to call it the just-right feature set, and it includes:

- ECG
- Pacemaker
- Arrhythmia and performance testing
- Respiration
- Invasive blood pressure
- Temperature
- Cardiac output (ProSim 3 only)
- Fetal/maternal (ProSim 3 only)

Specifications

Standard compliance	CE, CSA, C-tick, WEEE and RoHs
ECG rate	30 BPM, 40 BPM, 45 BPM, 60 BPM, 80 BPM, 90 BPM, 100 BPM, 120 BPM, 140 BPM, 160 BPM, 180 BPM, 200 BPM, 220 BPM, 240 BPM, 260 BPM, 280 BPM and 300 BPM
ECG accuracy	±1% of setting
Arrhythmia	43 waveforms
Respiration rate	0 (OFF), 15 BPM, 20 BPM, 30 BPM, 40 BPM, 60 BPM, 80 BPM, 100 BPM, 120 BPM
Accuracy baseline	± 5 %
Blood pressure	4 channels
Pressure accuracy	± (2% of setting + 2 mmHg), dc excitation only
Temperature	0 °C (32 °F), 24 °C (75.2 °F), 37 °C (98.6 °F), 40 °C (104 °F)
Temperature accuracy	± 0.1 °C
Cardiac output	2.5, 5, 10 liters per minute ± 5 %
Fetal/maternal	Fetal HR: 60 BPM, 90 BPM, 120 BPM, 140 BPM, 150 BPM, 210 BPM and 240 BPM
	Fetal HR (IUP): 140 BPM, then varies

Key features

- Portable, multi-parameter patient simulators for evaluating the performance of patient monitors
- Just-right feature set includes: ECG, pacemaker, arrhythmia and performance testing, respiration, invasive blood pressure, temperature, cardiac output (ProSim 3 only), fetal/maternal (ProSim 3 only)
- 43 high-quality waveforms
- With four IBP channels, ProSim 3 can test even the highest acuity scenarios
- Stay connected ECG posts for secure lead connections
- Improved user interface and online Advantage Training demos
- Upgraded DIN connectors ensure consistency with the ProSim family; minimize cable compatibility issues
- Field upgradeable, and easily paired with other devices for comprehensive testing

Included accessories

ProSim 2/3 Instruction Sheet (Multilingual)

4253822 ProSim 2/3 Users Manual CD

614487 Two 9-volt alkaline batteries (minimum eight hours continuous use)

2392173 IBP Cable, unterminated 2392199 3010-0289FG, CI-3 Cable Assembly (Cardiac Output Box; ProSim 3 only)

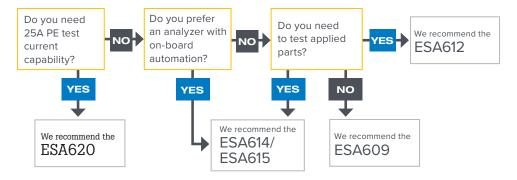
1671807 USB cable 2248623 ProSim 2/3 Carrying

Optional accessories

2523334 YSI 400 Series (UT-4) 2199019 YSI 700 Series (UT-2) 4022300 Cardiac output switch for GE

Electrical safety analyzers Comparison guide





	ESA615	ESA614	ESA612	ESA620	ESA609
Basic overview					
Preferred analyzer for which standard?	IEC62353 and NFPA-99	ANSI/AAMI and NFPA-9	ANSI/AAMI and NFPA-99	IEC60601-1 2nd, 3rd edition	ANSI/AAMI and NFPA-99
Automation inside	•	•			
Ansur compatible	•	•	•	•	
Onboard memory	•	•	•		
ECG simulation	•	•	•	•	
Handheld	•	•	•		•
GFCI protection	•	•	•	•	•
DUT load current	•	•	•	•	•
25 A test capability				•	
Detailed comparison					
Test modes	Automated Manual if preferred	Automated Manual if preferred	Manual Ansur-automatable	Manual Ansur-automatable	Manual
Test loads	AAMI, IEC60601-1	AAMI, IEC60601-1	AAMI, IEC60601-1	AAMI, IEC60601-1, IEC61010	AAMI, IEC6060-1
Mains voltage measurement	All lines	All lines	All lines	All lines	All lines
PE test current	200 mA ac	200 mA ac	200 mA ac	200 mA ac, 25 A ac	>200 mA dc
Leakage range	0 μA t0 10,000 μA 0 μA to 20 mA (differential only)	0 μA t0 10,000 μA 0 μA to 20 mA (differential only)	0 μA t0 10,000 μA 0 μA to 20 mA (differential only)	0 μA t0 10,000 μA 0 μA to 20 mA (differential or 61010 only)	0.0 μΑ to 1999.9 μΑ
Patient auxiliary leakage lead selections	Any 1 to all	Any 1 to all	Any 1 to all	Any 1 to all RA-LL-LL-LA RA-LA	-
MAP test voltage	100 % of mains	100 % of mains	100% of mains	110 % Or 100 %	-
Power supply (V ac)	120 or 230	120 or 230	120 or 230	120 or 230	90 to 264
Applied parts connections	5 banana safety jacks, Bj2ECG adapt- er, 1-to-10 Expander	5 banana safety jacks, Bj2ECG adapt- er, 1-to-10 Expander	5 banana safety jacks, Bj2ECG adapt- er, 1-to-10 Expander	10 insulated posts	-
Communication options	Wireless and Wired	Wireless and Wired	Wired	Wired	-
Data entry options	Onboard keypad USB compatible keyboard, Barcode scanner	Onboard keypad USB compatible keyboard, Barcode scanner	Onboard keypad	-	-
Printer port	Available via Ansur	Available via Ansur	Available via Ansur	Available via Ansur	-
Dual lead testing	$\mu A/mV$, V and Ω	$\mu A/mV$, V and Ω	$\mu A/mV$, V and Ω	$\mu A/mV$, V and Ω	$\mu A/mV$, V and Ω
Connectivity	USB	USB	USB	USB	-
Power cord	Removable	Removable	Removable	Removable	Removable

ESA615

Electrical Safety Analyzer

FLUKE ®

The automated ESA615 Electrical Safety Analyzer brings fast and simple testing to a portable analyzer perfect for use in the field and in facilities. Whether it is simple testing or comprehensive analysis, the ESA615 can do it all. The multifaceted device performs all primary electrical safety tests including line (mains) voltage, ground wire (protective earth) resistance, insulation resistance, device current and lead (patient) leakage tests.





Specifications

Voltage		
Range (mains voltage)	90.0 V ac rms to 132.0 V ac rms, 180.0 V ac rms to 264.0 V ac rms	
Range (point-to-point voltage)	0.0 V ac rms to 300.0 V ac rms	
Accuracy	± (2 % of reading + 0.2 V)	
Voltage tests	Mains and point to point	
Earth resistance		
Mode	Two wire	
Test current	> 200 mA ac	
Range	0.000 Ω to 2.000 Ω	
Accuracy	\pm (2 % of reading + 0.015 Ω)	
Resistance tests	Earth resistance and point to point	
Equipment current		
Mode	AC rms	
Range	0 A to 20 A	
Accuracy	± 5 % of reading + (2 counts or 0.2 A, whichever is greater)	
Duty cycle	15 A to 20 A, 5 min on/5 min off 10 A to 15 A, 7 min on/3 min off 0 A to 10 A continuous	
Leakage current		
Modes*	ac + dc (true-rms)	
	ac only	
	dc only	
*Modes are available in all leak true-rms.	age tests with the exception of MAP leakages that are available only in	
Patient load selection (input impedance)	AAMI ES1-1993 Fig. 1, IEC 60601: Fig 15	
Crest factor	≤3	
Ranges	0.0 μA to 199.9 μA 200 μA to 1999 μA 2.00 mA to 10.00 mA	

Key features

- On-board automation with automated test sequences for easy compliance to key global electrical safety standards (ANSI/AAMI ES-1 (NFPA-99), IEC62353 (VDE751), IEC60601-1 2nd and 3rd editions, and AS/ NZS 3551)
- Portable, ergonomic design with an integrated handle and tilt stand
- Human-factors-designed user interface for streamlined testing
- ECG waveform tests and dual-lead measurements
- Five applied parts jacks and easy ECG snap connection; optional expander box for up to 12-lead ECG testing
- Easy data entry through barcode, external keyboard or on-board keypad
- Wireless communication plus removable memory card
- Replaceable mains fuses
- Custom language selections include: English, French, German, Spanish, Italian and Portuguese

Included accessories

CD-ROM Users Manual (multilingual)

MANUAL Getting Started Guide (hard copy, multilingual)

Ansur Plug-in CD with demo version

Data Transfer Cable

USA Accessory Kit: Test Lead Set, TP1 Test Probe Set, AC285 Alligator Clip Set (ESA T/L KIT USA)

Optional accessories

4316223 50' Test Lead 4794643 75' Test Lead 4165219 Ansur ESA 615 Plug-in License 2392639 Ground

Adapter2392639 Ground Adapter

ESA614

Electrical Safety Analyzer

Set it and forget it. Using on-board test automation.

The ESA614 Electrical Safety Analyzer brings fast and simple automated testing in the form of a portable analyzer to healthcare technology professionals that perform electrical safety testing on medical equipment both in the field and in facilities. Whether it is simple testing or comprehensive analysis, the ESA614 can do it all. The ESA614 is an all-in-one solution with a safety analyzer and ECG simulator in a single electrical safety test instrument. Just set and forget it.





Specifications

. . . .

Voltage		
Range (mains voltage)	90.0 V ac rms to 132.0 V ac rms, 180.0 V ac rms to 264.0 V ac rms	
Range (point-to-point voltage)	180.0 V ac rms to 264.0 V ac rms	
Accuracy	± (2 % of reading + 0.2 V)	
Voltage tests	Mains and point to point	
Earth resistance		
Mode	Input: 100 V to 240 V with adaptors 50 Hz/60 Hz	
Test current	> 200 mA ac	
Range	$0.000~\Omega$ to $2.000~\Omega$	
Accuracy	\pm (2 % of reading + 0.015 $\Omega)$	
Resistance tests	Earth resistance and point to point	
Equipment current		
Mode	AC rms	
Range	0.0 A to 20.0 A	
Accuracy	\pm 5 % of reading + (2 counts or 0.2 A, whichever is greater)	
Duty cycle	15 A to 20 A, 5 min on/5 min off 10 A to 15 A, 7 min on/3 min off 0 A to 10 A continuous	
Leakage current		
Modes*	ac + dc (true-rms)	
	ac only	
	dc only	
*Modes are available in all leak true-rms.	age tests with the exception of MAP leakages that are available only in	
Patient load selection (input impedance)	AAMI ES1-1993 Fig.1	
Crest factor	≤3	
Ranges	0.0 μA to 199.9 μA	

200 μA to 1999 μA

2.00 mA to 10.00 mA



Key features

- Ergonomic design with an integrated handle and tilt stand makes it portable and easy to use
- Automated test sequences with compliance to US electrical safety standards using on-board automation (ANSI/AAMI ES1:1993 and NFPA-99)
- Streamlined testing with a userfriendly interface
- Combined functionality of a simulator multimeter and safety analyzer in a single test tool with ECG waveform tests and dual-lead measurements
- Five applied parts jacks and easy ECG snap connection; optional expander box for up to 12-lead ECG testing
- Easy data entry through barcode external keyboard or on-board keypad
- Fast and convenient data storage and exchange through wireless communication or a removable memory card
- Keep your unit in the field and out of the repair shop with replaceable mains fuses
- Get Fluke quality and ruggedness for long-term reliability for rugged field applications with CE and CSA
- Two-year extended warranty (no-cost available after first-year calibration at any authorized Fluke Biomedical Service Center)
- Available in the United States only

Included accessories

Getting started guide, hard copy, multilingual

Data transfer cable

USA accessory kit: test lead set, TP1 test probe set, AC285 alligator clip set

Null post adapter

5-to-5 banana jack to ECG (BJ2ECG) adapter (ESA612-2016)

Carrying case

Power cord

Optional accessories

Retractable test leads (6358)

Ground pin adapter (US receptacle testing ground lug) (9503-0004)

1-to-10 ECG adapter box assembly (1210 ECG)

ZigBee USB dongle

Ultrasound test cable adapter

Universal snap to banana adapter

ESA612

Electrical Safety Analyzer

FLUKE ®

Portable, lightweight and designed for operation in tight spaces, the ESA612 Electrical Safety Analyzer offers the functionality of a simulator, multimeter and analyzer in a single test tool. The versatility of the multifaceted ESA612 is further expanded with optional automation software, which speeds and simplifies testing and provides high-end productivity at software-level investment.



Specifications

Voltage		
Range (mains voltage)	90.0 V ac to 132.0 V ac rms, 180.0 V ac to 264.0 V ac rms	
Range (point-to-point voltage)	0.0 V ac to 300.0 V ac rms	
Accuracy	± (2 % of reading + 0.2 V)	
Voltage tests	Mains and point-to-point	
Earth resistance		
Mode	Two terminal	
Test current	> 200 mA ac	
Range	$0.000~\Omega$ to $2.000~\Omega$	
Accuracy	\pm (2 % of reading + 0.015 Ω)	
Resistance tests	Earth resistance and point-to-point	
Equipment current		
Mode	AC rms	
Range	0.0 A to 20.0 A	
Accuracy	$\pm5\%$ of reading + (2 counts or 0.2 A, whichever is greater)	
Duty cycle	15 A to 20 A, 5 min on/5 min off 10 A to 15 A, 7 min on/3 min off 0 A to 10 A continuous	
Leakage current		
Modes*	ac + dc (true-rms)	
	ac only	
	dc only	
*Modes are available in all leakage tests	with the exception of MAP leakages that are available only in true-rms	
Crest factor	≤ 3	
Ranges	0.0 μA to 199.9 μA 200 μA to 1999 μA 2.00 mA to 10.00 mA	

Key features

- Large, easy-to-read display with adjustable contrast
- Human-factors-designed user interface
- Tilt stand design for stand-up testing in field environments
- Five applied parts jacks and easy ECG snap connection with optional expander box
- ECG waveform tests and dual-lead measurements
- Replaceable mains fuses
- Internal memory for 100 test records
- USB connection for use with Ansur and Data Viewer software (for memory download to PC)
- Built-in handle

Included accessories

CD-ROM Users Manual (multilingual)

Manual Getting-Started Guide (hard copy, multilingual)

Cable Assembly Data Transfer Cable

ESA612 Accessory Kit (country specific)

Null Post Adapter

5-to-5 Banana Jack to ECG (BJ2ECG) Adapter

Carry Case Detachable Power Cord (country specific)

Included accessories for ESA612 with test automation

All of the above, plus:

ANSUR ESA612 Ansur Test-Automation Software ESA612 plug-in

Optional accessories

1903307 Retractable Test Leads 2242165 Ground Pin Adapter (US receptacle testing ground lug) 3392119 1210 Adapter Box Assembly

3454829 Ansur ESA612 Plug-In License Key

4316223 50' Test Lead 4794643 75' Test Lead













The multifaceted ESA620 Electrical Safety Analyzer performs all primary safety tests including mains voltage, protective earth resistance, insulation resistance, device current, earth, chassis, and patient leakages as well as several additional leakage tests to comply with standards of choice.

Equipped with ten safety-enhanced ECG posts, the ESA620 offers simulation of ECG and performance waveforms so both electrical safety and basic tests on patient monitors can be performed with a single connection. When used with the optional Ansur computer-based software plug-in, the ESA620 becomes automated. This allows for standardization of test procedures, capturing and storage of results, comparison to standard limits, and printing of reports thus enabling the sophisticated performance of the high-end electrical safety analyzers.

Specifications

Voltage		
Range (mains voltage)	120.0 V model: 90.0 V ac to 132.0 V ac rms 230.0 V model: 180.0 V ac to 264.0V ac rms	
Accuracy	± (2 % of reading + 1 V)	
Range (point-to-point voltage)	0 V ac to 300 V ac rms	
Accuracy	± (2 % of reading + 2 LSD)	
Voltage tests	Mains, Accessible, and Point to Point	
Earth resistance		
Modes	Two terminal or four terminal	
Test current	> 200 mA ac or 10 A ac to 25 A ac	
Ranges	0.000 Ω to 2.000 Ω	
Accuracy	\pm (2 % of reading 0.015 Ω)	
Equipment current		
Mode	ac rms	
Range	0.0 A to 20.0 A	
Accuracy	\pm 5 % of reading \pm (2 counts or 0.2 A, whichever is greater)	
Leakage current		
Patient load selection (input impedance)	AAMI ES1-1993 Fig 1 IEC 60601: Fig 15 IEC 61010: Fig A-1	
Crest factor	≤3	
Ranges	0.0 μA to 199.9 μA 200 μA to 1999 μA 2.00 μA to 10.00 mA	
Frequency response	DC to 1 kHz 1 kHz to 100 kHz 100 kHz to 1 MHz	
Accuracy	\pm (1 % of reading + 1 μA or 1 LSD, whichever is greater) \pm (2 % of reading + 1 μA or 1 LSD, whichever is greater) \pm (5 % of reading + 1 μA or 1 LSD, whichever is greater)	

Key features

- Superior compliance with multiple standards: IEC60601-1(partial), IEC62353, VDE 751, ANSI/AAMI ES1:1993, NFPA-99, AN/NZS 3551, IEC61010
- Expanded leakage ranges through 10,000 μA
- Dual-lead resistance, leakage and voltage tests
- AC only, dc only and true-rms leakage readings
- 100 % and 110 % mains voltage for mains on applied parts (lead isolation) test
- DSP filter technology
- More applied parts selections
- ECG and performance waveforms
- Intuitive user interface
- Easy-to-use applied parts (ECG) connections
- Insulation posts on applied parts connections
- Five different insulation tests
- Varying insulation test voltage 500 V dc and 250 V dc
- Two or (optional) four-wire ground wire resistance
- Optional Ansur plug-in software
- USB connection
- CE, C-TICK and CSA for USA and Canada
- RoHS compliance

Included accessories

CD-ROM Users Manual

Manual Multilingual Getting Started Guide

ESA620 Accessory Kit (country specific)

Soft Case Carry case Detachable Power Cord (country specific)

ESA620 with test automation

Comes with all of the above plus:

ANSUR ESA620 Ansur Test-Automation Software ESA620 plug-in

Cable Assembly Data Transfer Cable

Optional accessories

2392639 Ground Adapter 4316223 50' Test Lead 4794643 75' Test Lead











The ESA609 Electrical Safety Analyzer is a rugged, portable and easy-to-use analyzer designed for general electrical safety testing. Engineered for on-the-go technicians, the ESA609 requires no training to use and has a protective, rubberized case. Its functional strap and featherweight design make it one of the most portable electrical safety analyzers in its class. Heavy-duty switches allow users to effortlessly change polarity and configuration of the neutral connection between open and closed, while push-button operation ensures fast transition between tests for complete basic testing. The ESA609 integrates all functions needed to test medical devices when patient lead testing is not required, including: line (mains) voltage, ground wire (protective earth) resistance, equipment current, leakage current and point-to point tests. Versatile to global electrical safety standards of choice, the ESA609 tests to ANSI/ AAMI ES1, NFPA-99, and parts of IEC62353 and IEC60601-1.

Specifications

Mains voltage measurement		
Range	90.0 V to 264.0 V ac rms	
Accuracy	± (2 % of reading + 0.2 V)	
Earth resistance		
Modes	Two wire	
Test current	> 200 mA dc	
Range	0.000 Ω to 20.000 Ω	
Accuracy	\pm (1% of reading + 0.010 Ω)	
Resistance tests	Earth resistance and point to point	
Equipment current		
Mode	ac rms	
Range	0.0 A to 20.0 A	
Accuracy	\pm 5 % of reading + (2 counts or 0.2 A, whichever is greater)	
Duty cycle	15 A to 20 A, 5 min. on/5 min. off 10 A to 15 A, 7 min. on/3 min. off 0 A to 10 A, continuous	
Leakage current		
Modes	True-rms	
Patient load selection	AAMI ES1-1993 Fig. 1 IEC 60601: Fig. 15	
Crest factor	Less than or equal to 3	
Ranges	0.0 μA to 1999.9 μA accuracy	
DC to 1 kHz	\pm 1 % of reading + (1 μ A , whichever is greater)	
1 kHz to 100 kHz	± 2.5 % of reading + (1 μA, whichever is greater)	
100 kHz to 1 MHz	\pm 5 % of reading + (1 μ A, whichever is greater)	
Leakage tests	Ground wire (earth) Chassis (enclosure) Direct equipment Point to point	

Key features

- Standards compliance include: ANSI/AAMI ES1, NFPA-99, and parts of IEC62353 and IEC60601-1
- Test current consumption up to 20 A for a diverse set of medical devices
- All parameters needed for basic electrical safety testing: line (mains) voltage, ground wire (or protective earth) resistance, equipment current, ground wire (earth) leakage, chassis (enclosure) leakage, direct equipment leakage, and point to point leakage and resistance
- Global use: the ESA609 will operate at 120 V and 230 V
- Rugged: Rubberized case and Ingress Protection rating of IP30 help prevent damage when dropped
- User-friendly: Quick push-button operation for rapid testing
- Portable: Featherweight (1.5 lb) design, functional strap, and tilt stand make it easy for transportation and operation on-the-go (onsite or offsite)
- Rigorously tested for safety and reliability, with CE, CSA and Australia RCM in addition to Fluke quality

Included accessories

4370089 Operator's manual (Multilingual CD-ROM)

4370092 Safety sheet

3111008 USA/AUS/ISR Accessory Kit: test lead set, TP1 test probe set. AC285 alligator clip set (ESA T/L kit, USA)

2248650 Carrying case

2242165 Ground Adapter

Line cord Country-specific power

3111024 EUR Accessory Kit: test lead set, TP74 test probe set, AC285 alligator clip set (ESA T/L kit, EUR)

Optional accessories

2195732 15 A to 20 A adapter

Gas flow analyzers Comparison guide





	VT900A	VT650
Features and functions		
Single flow full-range channel (±300 lpm)	•	•
Oxygen accuracy	1%	2 %
7-in (17.8 cm) color touch screen	•	•
Airway temperature / humidity / oxygen measurement	•	•
Test profile customization	•	•
Real-time measurements and graphical display	•	•
Onboard memory and automatic test report creation	•	•
Global user interface	•	•
Ultra-low flow channel (±750 ml/min)	•	
Ultra-low pressure range (0 – 10 mbar)	•	
External trigger input	•	
Anesthesia gas concentration measurements	with VAPOR	

The VT900A has all the features and specifications of the VT650 and more. VT900A has a higher oxygen accuracy, ultra-low flow and ultra-low pressure ports, and an external TTL breath trigger input.

VT650

Gas Flow Analyzer

FLUKE ®

Designed for accuracy and portability, the VT650 Gas Flow Analyzer is a high quality, all-in-one, basic needs gas flow analyzer that also tests ventilators.

The VT650 Gas Flow Analyzer offers high accuracy and reliability for gas flow and respiratory medical equipment, including neonatal, mechanical and high-frequency ventilators. The single, full range ± 300 lpm air flow channel offers built-in oxygen, temperature and humidity measurements to streamline your testing procedure. Designed and tested to world renown Molbloc-L calibration specifications ensures traceability to global regulatory standards with measurements you can rely on.



VT900A

Gas Flow Analyzer

The VT900A Gas Flow Analyzer provides high accuracy for testing gas flow and respiratory medical equipment. It's accurate, easy-to-use, reliable and portable.

Designed to accurately and reliably test all types of gas flow equipment especially those requiring high accuracy in ultra-low flow and ultra-low pressure measurements, this compact and lightweight analyzer is extremely portable, and also saves space on your benchtop.



The VT900A features an external trigger input and special ultra-low flow and ultra-low pressure ports. These ultra-low flow and ultra-low pressure ports allow high accuracy for devices requiring crucial low volume and pressure testing such as anesthesia machines and flow meters. Designed and tested to world renown Molbloc-L calibration specifications ensures traceability to global regulatory standards with reliable measurements you can count on.

Key features

- More uptime with increased oxygen sensor accuracy and life
- Avoid confusion and ensure accuracy with one-channel full range air flow functionality
- Streamline your testing procedure reduce errors and quicken your test time with the ability to create customized test profiles
- Easily transport and store the lightweight (3.64 lb/1.6 kg) all-inone device—no extra modules for different tests
- Quickly access menu options interpret results and see measurements at a distance up to 6' (1.8 m) with the large easyto-read 7 (17.8 cm) color touch screen
- Operate on-the-go all day with 8 hours of battery life
- The on-board memory allows you to record and save data
- Have confidence that your measurements comply to global regulatory standards and adhere to SI units of measurement with the Molbloc-L calibration system.
- More control over your testing by selecting your own trigger point with the external trigger input

Optional accessories

2387318 ACCU LUNG Test Lung 4281291 ACCU LUNG II Test Lung 4969657 Vesa Mounting System/ Test Arm

VAPOR Anesthesia Tester

VAPOR seamlessly integrates with the VT900A Gas Flow Analyzer, allowing you to quickly and easily transition from ventilator to vaporizer testing. Complete your whole anesthesia machine PM with this one solution. All five agents are automatically detected and two are displayed simultaneously to detect all vaporizer failure modes.



Key features

- Detects all 5 anesthetic agents (SEV, ISO, HAL, ENF, DES)
- Reduce risk of error with automatic agent ID and color matching
- Portable fits in one case with VT900A

Gas flow analyzers

Impulse 7000DP

Defibrillator Tester/External Pacemaker Analyzer











The Impulse 7000DP is a combination Defibrillator/Transcutaneous Pacemaker Analyzer that is portable, rugged, and easy-to-carry. It measures any defibrillator energy waveform, properly tests all defibrillator and AED devices (including Shock Advisory), ensures proper loads used for pacer testing, and delivers superior performance with accuracy measurements \pm 1 % of reading \pm .01 J.



Impulse 7010 Selectable Load Accessory

The 7010 Selectable Load Box replicates selectable impedance values and simulates user-selectable impedances as high as 200 ohms accurately, ensuring IEC 60601-2-4 compliance. The 7010 Load Box and Impulse 7000DP work together as a system to replicate all possible human variations and ensure patient safety.

Specifications

Defibri	llator	Analy	7er

Safety standards	CE: IEC/EN61010-1 2nd Edition; Pollution degree 2, CAN/CSA-C22.2 No 61010-1;
	UL61010-1, C-Tick: Australian EMC
Autoranged measurement	0.1 J to 600 J
Accuracy	0.1 J to 360 J: \pm 1% of reading +0.1 J 360 J to 600 J: \pm 1% of reading +0.1 J, typical
	Note: For pulsed bi-phasic defibrillator, specified accuracy is \pm (1.5 % of reading + 0.3 J) on both ranges
Load resistance	Resistance: 50 Ω
Accuracy	1%, non-inductive (< 2 μH)
Charge time	Range: 0.1 s to 100 s
measurement	Accuracy: ± 0.05 s, typical
Synchronization test	Delay time measurement
(cardioversion)	Timing window: ECG R-wave peak to the defib pulse peak Range: -120 ms to 380 ms; measures timing from 120 ms prior to the R-wave peak to up to 380 ms following the R-wave peak

- peak to up to 380 ms following the R-wave peak
- Normal sinus: 10 BPM to 300 BPM in 1 BPM steps

Automated defibrillator test ECG waves

- Ventricular fibrilation: Coarse and fine
- Monomorphic ventricular tachycardia: 120 BPM to 300 BPM in 1 BPM steps
- Polymorphic ventricular tachycardia: Five types
- Asystole

Key features

- IEC 60601-2-4 compliance
- Lown, Edmark, trapezoidal, biphasic and pulsed-biphasic defibrillation technology compatibility
- AED compatibility
- 12-lead ECG simulation
- Ability to test external transcutaneous pacemakers (Impulse 7000 DP only)
- Internal pacer brand selections
- Flexible heart-rate settings (1 BPM step)
- DSP-based measurements for firmware and waveform upgrade
- Waveform capture, store and replay
- First-in-class accuracy ± 1% of reading + 0.1J
- Long lasting, rechargeable battery

Included accessories

Plates

1626219 USB Computer Communication Cable 3028681 User Manual CD 3028662 Getting-Started Guide **Battery Eliminator Country** specific 2814980 Carrying Case 3156262 Defib Paddle Contact

Optional accessories

3091370 Ansur Impulse 6000D/7000DP

Impulse 7010 Defibrillator Selectable Load Accessory provides multiple loads of 25 Ω , 50 Ω , 75 Ω , 100 Ω , 125 Ω , 150 Ω , 175 Ω , and 200 Ω to comply with IEC 60601-2-4 standard*

*Compatible only with Impulse 7000DP

Impulse 6000D

Defibrillator Analyzer







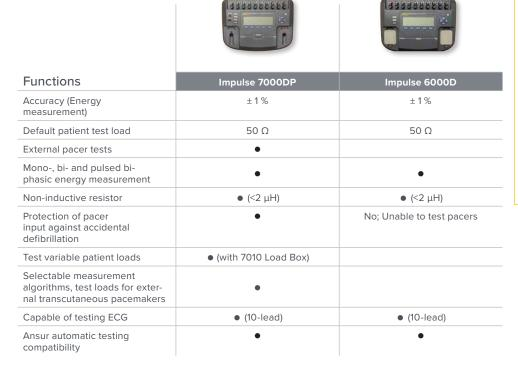




If you don't require a pacemaker analyzer, the Impulse 6000D is your device. It is the quintessential defibrillator analyzer featuring the exact functionality of the 7000DP, but without pacemaker testing. It will deliver any energy or waveform (monophasic, biphasic, pulsed-biphasic) while properly testing all defibrillator and AED devices including Shock Advisory.

Defibrillator analyzer

Comparison guide



Key features

- Portable, rugged, easy to carry
- Intuitive user interface and backlight, easy-to-read display
- 10 independent ECG outputs that provide 12 lead combinations for standardized clinical signals
- Unique integrated posts for secure connections
- Optional Ansur test automation software to standardize testing procedures, capture waveforms and test results, and print and document test results
- Two-year extended warranty (no-cost extended warranty available after first-year calibration at any Fluke Biomedical authorized service center)

Included accessories

1626219 USB Computer Communication Cable 3028681 User Manual CD 3028662 Getting-Started Guide Battery Eliminator Country specific 2814980 Carrying Case 3156262 Defib Paddle Contact Plates

Optional accessories

3091370 Ansur Impulse 6000D/7000DP

Infusion device analyzers

Comparison guide









Features	IDA-1S	IDA-5 4Ch
Number of channels	1	Up to 4
Volume of measurement	0.06-999 mI	0–9999 ml
Dual flow measurement		•
Onboard graphic of pressure and flow		•
Flow rate change	0.5 to 1000 ml/hr	0.05–1500 ml/hr
Battery powered	Yes	No
Weight	2.7 lbs	11 lbs



HydroGraph™ Graphics Software

Use the moving-color visual advantage of HydroGraph to trouble-shoot up to four infusion pumps at once. Data is taken directly from the transducer and transmitted to HygroGraph. The flowing graphs provide an electronic means to display, store and recall flow patterns for comparison at a later date. Each test window can display instantaneous and average flow rates, cumulative, and bolus volumes, and occlusion pressure.

IDA-1S

Infusion Device Analyzer



A unique mix of speed and technical precision, the IDA-1S is the ideal analyzer for quick reliable one-channel measurements while on-the-go.

It's a portable, battery-operated instrument that allows for speedy verification of infusion device performance.

The IDA-1S measures the flow rate and volume delivered, and the pressure generated in occlusions or blockages of the fluid line. The IDA-1S is based on sophisticated measurement technology trusted by biomedical professionals around the world.

It is easy to set up and requires little or no training to use. The IDA-1S can be used to test a wide variety of infusion pumps and an auto-start feature simplifies syringe pump testing and other tests that have long startup times.



Key features

- Integrated carrying handle and lightweight (2.7 lb) for easy portability
- Battery powered with up to 10 hours of continuous operation for on-the-go operation
- LCD touch screen for ease of use
- Average and instantaneous flow measurement
- Occlusion pressure measurements to 45 psi
- Maximize accuracy with Autostart mode enabling unit to begin testing only when fluid is detected
- Compatible with a wide variety of infusion pumps
- Based on technology that is proven and trusted worldwide
- On-board memory allows test results storage instantly
- Hydrograph graphical software to control unit, display results and print results via PC
- Global sales, service and support

Specifications

Flow rate measurement	
Range	0.5 ml/h to 1000 ml/h
Accuracy	1% of reading \pm 1 LSD for flows of 16 ml/h to 200 ml/h for volumes over 20 ml; otherwise 2% of reading \pm 1 LSD for volumes over 10 ml under laboratory conditions
Max test duration	10 hours on battery
Volume measurement	
Range	0.06 ml to 999 ml
Accuracy	1 % of reading \pm 1 LSD for flow rates of 16 ml/h to 200 ml/h for volumes over 20 ml; otherwise 2 % of reading \pm 1 LSD for volumes over 10 ml under laboratory conditions
Max test duration	10 hours on battery
Pressure measurement	
Range	0 psi to 45 psi and equivalent in mmHg, Bar and kPa
Accuracy	1% of full scale ± 1LSD under laboratory conditions
Max test duration	10 hours on battery

Included accessories

4418071 Hydrograph Software and Users Manual
4497350 20 ml syringe
4480978 3-way Luerlock
4478942 Drain tube (1 m)
4541948 Micro-90 solution (225 ml)
1740487 USB data transfer cable
2461300 Country-specific adapters
4329971 Power Supply
4481150 NiMH replacement battery

IDA-5

Infusion Device Analyzer



Representing 20 years of experience in infusion pump testing, the IDA-5 Infusion Device Analyzer can digitally verify a pump is administering flow, volume and boluses accurately, and the pump is alarming upon occlusion as expected. The IDA-5 has built-in automation allowing users to create custom test templates for quick, standardized testing with minimal user intervention. This automation bundle includes Ansur software for comprehensive testing.





Specifications

Flow rate measurement		
Range	0.1 ml/h to 1500 ml/h (2600 ml/h is shown)	
Accuracy	1% of reading \pm 1 LSD for flows of 16 to 200 ml/h for volumes over 20 ml; otherwise 2% of reading \pm 1 LSD for volumes over 10 ml under laboratory conditions.	
Volume measurement		
Range	0.06 ml to 9999 ml	
PCA bolus/dual flow measurement		
Minimum bolus volume	0.5 ml	
Resolution	60 ul increments	
Pressure measurement		
Range	0 psi to 45 psi and equivalents in mmHg and kPa	
Accuracy	1% of full scale ± 1 LSD under laboratory conditions	

Key features

- Tests up to four infusion pumps at the same time
- Customizable test templates for quick and standardized testing
- On-board and PC-based automation to fully test to IEC60601-2-24 testing requirements for quick standardized testing
- Compatible with virtually any type of infusion device
- Real time snap shots of flow and pressure for immediate issue recognition
- Instantaneous and average flow measurement of up to 1500 ml/hr
- Occlusion pressure measurements to 45 psi
- Single-flow, dual-flow (piggy-back) and PCA testing
- Auto-start mode enables unit to begin testing only when fluid is detected to maximize accuracy
- Ability to automatically end flow measurement based on userdefined time, volume or both
- Convenient and easy data entry with plug-n-play, USB compatible, keyboard or barcode scanner
- Built-in memory to save test results for printing or downloading to computer

Included accessories

4418071 Hydrograph Software and User Manual 4354014 20 ml syringe 4354038 3-way Luerlock 4354429 5-ft Plastic Drain Line 4354452 USB A-B Cable 2M

Optional accessories

4354490 Optional Miniature Keyboard 4354503 Ansur Test Software, IDA-5 Plug-In License 4354532 One Channel Upgrade Option

Electrosurgical Analyzer







The QA-ES III is the easiest way to test all critical ESU functions and wirelessly* download results to a PC. Its user-friendly interface guides you through tests, making it quick to collect all measurements, including vessel sealing, contact quality monitor (CQM), high frequency (HF) leakage, and output power distribution (single or continuous mode).

Specifications

Modes of operation	
Continuous operation	Continuous measurement of power, current, peak-to-peak voltage (closed load only), and crest factor
Single operation	Single measurement after the set delay time of the ESU output of power, current, peak-to-peak voltage (closed load only), and crest factor
Power distribution	Tests impedance-sensing circuitry in "power guarantee functions in new- generation ESU. Applicable parameters—power, current, peak-to-peak voltage (closed load only) and crest factor—can easily be observed during the auto- matic, sequential output energy measurements.
RF leakage current	Provides connections and load configurations to measure HF leakage from both grounded and isolated equipment
CQM	Test the "return electrode control quality monitoring" using the QA-ES internal loads

Key features

- Test ESU functions with precise power, current, frequency, crest factor, and load resistance ranges
- Connect wirelessly via Bluetooth for easy record retrieval without interference or limitation by cables and wires*
- All hardware and software necessary to complete preventive maintenance and troubleshooting is built in to the unit
- User-friendly interface: large buttons and LCD screen guide the user through test sequences
- Memory storage of up to 5,000 test records
- Complies to global standards, including ANSI/ AAMI and IEC

Optional accessories

4635248 International dispersive lead (1/4 inch phono plug)
1909216 Test probe set—0.080 brass tip

4704312 Ansur Plug-in

Generator output	
Load resistance	Variable: 0 Ω , 10 Ω , 20 Ω , 25 Ω to 2500 Ω (by 25 Ω), 2500 Ω to 5200 Ω (by 100 Ω); DC Accuracy: \pm 2.5 %
Power (0 W to 9.9 W $\pm 5~\%$ + 1W), 10 W to 500 W $\pm 5~\%$	At 25% duty cycle (10 seconds on, 30 seconds off): 10 Ω : 300 W, 20 Ω to 2900 Ω : 400 W, 3000 Ω to 5200 Ω : 200 W At 10% duty cycle (5 seconds on, 45 seconds off): 10 Ω : 300 W, 20 Ω to 2400 Ω : 500 W, 2425 Ω to 2900 Ω : 400 W, 3000 Ω to 5200 Ω : 200 W
Current	RMS: 0 mA to 5,500 mA; Accuracy: ± (2.5% of reading + 1 mA)
Voltage	Peak: 10 kV peak to peak; Accuracy: ± (10 % of reading + 50 V); Crest factor: 1.4 to 16.0 defined as the ratio of peak voltage to rms voltage (Vpk /Vrms), using the larger of the 2 peaks (positive or negative)
Vessel sealing measurement	Loop current, rms: 0 mA to 5500 mA; Accuracy: ± (2.5 % of reading + 1mA)
HF leakage current	Fixed load: 200 Ω V; V accuracy: \pm 2.5% Power rating: 400 W; Additional fixed load: 200 Ω ; Current, RMS: 0 mA to 5500 mA; Accuracy: \pm (2.5% of reading +1 mA)
CQM test (contact quality monitor)	Resistances: 0 Ω to 475 Ω (by 1 Ω); Accuracy: 0 Ω to 10 Ω ± 0.5 Ω , 11 Ω and above ± 5%; Power rating: 0.5 W; Auto time interval: 1 to 5 seconds
Oscilloscope output	1 V per ampere of input current, typical
Footswitch simulations	Cut and coag
Communications	USB device port: Micro B connector, full speed; Wireless port: 802.15, Speed: 115,200 baud
Memory	Test records: 5,000; Non-volatile: retained through power cycling
General information	
Display	Monochrome 240 pixels x 64 pixels, 8 lines x 40 characters, white LED backlight
Power	100 V ac, 115 V ac, 230 V ac, 50 Hz / 60 Hz, universal input, 100 V/115 V: 20 VA, 230 V: 30 VA
Dimensions (LxWxH)	14.5 cm x 35 cm x 47 cm (5.75 in x 13.75 in x 18.5 in)
Weight	7.5 kg (16.5 lbs)

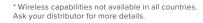
^{*}Wireless capabilities not available in all countries. Ask your sales representative for more details.

INCU II[®]

Incubator/Radiant Warmer Analyzer



Portable and intuitive-to-use, the INCU II Wireless* Incubator/Radiant Warmer Analyzer simplifies testing and verifying the performance of baby incubators, transport incubators, and radiant warmers. Compliant with global IEC standards (IEC 60601-2-19, IEC 60601-2-20 and IEC 60601-2-21), the INCU II simultaneously measures temperature in six independent points, sound, humidity, and airflow.





Specifications

Measurement and test	
Air conduction peripheral temperature sensors for incubator (T1-T5)	5 sensors; Range: 0 °C to 50 °C; Accuracy: \pm 0.05 °C; Display resolution: 0.01 °C
Air convection temperature sensors for radiant warmers, sensors in pucks (black discs)	5 pucks; Range: 0 °C to 50 °C; Accuracy: \pm 0.2 °C; Display resolution: 0.01 °C
Relative humidity	Range: 0 % to 100 %; Accuracy: \pm 3 % RH (0 % to 100 %, non-condensing); Display Resolution: 0.1 % RH
Airflow	Range: 0.2 m/sec to 2.0 m/sec at 35 C, 50 % RH; Accuracy: \pm 0.1 m/sec; Display Resolution: 0.01 m/sec
Sound pressure	30 dB(A) to 100 db(A); Accuracy: \pm 5 dB(A); Display resolution: 0.1 dB(A); IEC-61672-1 Class 2 from 31.5Hz to 8kHz
Surface temperature	Range: 5 °C to 60 °C; Accuracy: ± 0.5 °C; Display Resolution: 0.05 °C
Skin temperature probe with reference thermometer	Range: 0 °C to 50 °C; Accuracy: ± 0.05 °C; Display Resolution: 0.01 °C
Environmental	
Operating temperature	10 °C to 40 °C
Storage temperature	-20 °C to 60 °C
Humidity	10 % to 90 % non-condensing
Altitude	2000 m
Ingress protection rating	IP -20
General Information	
Display	LCD Color Display, 480 pixels x 272 pixels, 4." (10.9 cm), white LED backlight
Power adapter—universal voltage	Input: 100 V to 240 V with adaptors 50 Hz/60 Hz; Output: 15V dc, 1.3 A maximum
Rechargeable lithium-ion battery, internal	7.4 V, 7800 Ah, 58 Wh; 24 hour battery life with 30 second sample rate
Dimensions (LxWxH)	23 cm x 21 cm x 6 cm (9.0 in x 8.5 in x 2.5 in)
Total weight	3.9 kg (8.5 lb)

^{*}Wireless not available in all countries. Please talk to your local Fluke representative for information about wireless availability in your country.

Key features

- Displays pass/fail indicators and real-time test results on a large LCD screen
- Portable and compact design, weighs less than 3 lbs (1.4 kg), or 9 lbs (3.9 kg) including radiant warmer pucks
- Creates personalized test sequences for automatic test completion in compliance with standards
- General Test enables flexibility in testing procedures and simplifies troubleshooting
- Simplifies test set-up with colorcoded temperature probes that match color of input ports
- Wireless* functionality supports fast and convenient downloading of test results and data
- Able to choose from 10 different language interfaces

Optional Accessories

4721175 Skin Temperature Heater Assembly

Neonatal test equipment

NICU test solutions



DALE40

Phototherapy Radiometer

The DALE40 measures light radiation in medical devices used to treat hyperbilirubinemia in newborns. It can accurately capture measurement across the blue color spectrum from 400-480 nanometers.



Max O2 PLUS AE Oxygen Analyzer

The Max O2 PLUS AE Oxygen Analyzer measures the oxygen concentration in infant incubators, ventilators, anesthesia systems, or oxygen tanks. Portable and straightforward to use, it can capture measurements from 0 % to 100 % with

± 3 % accuracy (actual oxygen

level overfull operating range).



Max O2 PLUS AE Oxygen Analyzer • One-touch calibration with

of irradiation

Key features

Radiometer

DALE40 Phototherapy

• Intuitive to use with LCD screen

Accurate to \pm 5 % of full spectral

range of 429-472 nanometers

Measurement range of 0-1999

Portable, weighing less than 9 ounces with a 9 V battery Verifies output power and provides continuous measurement

• Saves costs by eliminating pre-

mature replacement of lamps

μW/cm2 with 1 μW/cm2 Probe lens matches the cosine receiving function of human

- reminder
- Long battery life, approximately 5,000 hours
- Impact resistant and drip-proof
- External Max-250E Oxygen Sensor

PS320 Fetal Simulator

- Mechanical heart for ultrasound simulation
- TOCO simulation, external or IUP
- Ultrasound simulation, including
- Maternal ECG simulation
- Fetal ECG, tracks ultrasound #1
- Internal (DECG) and external fetal ECG
- Uterine-activity selections
- Fetal beat-to-beat variability
- Periodic and non-periodic fetal ECG changes
- Arrhythmia selections
- Compact, lightweight, pocketsize plastic housing
- Battery operated with status indications
- Special kits available with all required accessories and cables to test fetal monitors for specified manufacturers





PS320

Fetal Simulator

At week 5, a fetus' heart starts beating, increasing to 155 to 195 beats per minute prior to birth. The strength and number of beats can be measured by a fetal electronic monitor is used to determine whether a fetus is in distress.

The PS320 Fetal Simulator mimics fetal and maternal heartbeats (ECG), along with uterine activity during labor to accurately test and troubleshoot fetal electronic monitors.

Digital pressure meters



DPM2Plus

Universal Pressure Meter

The DPM2Plus Universal Pressure Meter is designed to measure the positive and negative pressures of medical devices in either liquid or gaseous form to assist in repair and quality control.



DPM1B

Pnuematic Transducer Tester

The DPM1B Pneumatic Transducer Tester is designed to measure the positive and negative pressures of medical devices in either liquid or gaseous form, and to generate pressure within the \pm 300 mmHg range to assist in repair and quality control.



DPM4

Parameter Tester—Model 1 and 2

DPM4 Parameter Tester is a highly accurate meter for testing a wide range of medical devices. Key features include its lightweight, compact size and battery operation. DPM4 is ideal for the testing done as part of preventive maintenance or repair processes whenever measurement of pressure, flow, or relative humidity is required.



Key features

DPM2Plus

- Low-priced pressure meter
- Great for all medical pressure device testing
- Optional cable for viewing pressure waveform on an oscilloscope (0.1 V/psi on all ranges except 100 psi, which is 0.01 V/psi)
- Voltage output accuracy: 5 % of range
- Can be used with optional DALE22 Parabolic Flow Adapter Set

DPM1B

- Low-priced pressure-generator
- Great for all pressure transducers, not just IBP

DPM4

- Mid-priced pressure and temperature tester
- Great for all medical device testing where low-pressure, temperature and low-flow measurements are required
- RS232 for computer control

	DPM1B	DPM2 Plus	DPM4 Model 1	DPM4 Model 2
Pressure generator (positive pressure and vacuum)	•			
Pressure measurement ± 300 mmHg	•	•	•	•
5 Selectable pressure ranges standard		•		
2 Optional pressure ranges (select at time of purchase) G range: -700 to +5000 mmHg H range: 380 to 900 mmHg			•	•
Temperature measurement (-200 to 750 degrees C range)			•	•
Gas flow measurement (± 750 ml range)				•
Gas flow measurement (requires DALE22 Parabolic Flow Adapter set) 10 to 250 l/min (interpretive chart) 10 to 75 l/min (interpretive chart) 5 % of reading accuracy		•		



Biomedical

Taking the guesswork out of troubleshooting

The 190M Medical ScopeMeter Portable Oscilloscope is a high-performance test tool built upon the legacy of Fluke and Fluke Biomedical oscilloscopes in partnership with real customers like you. The 190M is available with choice of two or four channels and offers an unprecedented level of performance, ruggedness and portability.

With the combined power of a highperformance oscilloscope, meter and paperless recorder in an easy-to-use test tool, the 190M is the one test tool you can rely on to tackle just about any troubleshooting task in the field. To minimize downtime and

repair costs, you need to get to the root cause of problems as quickly as possible. The 190M offers a number of unique features to help you quickly set up the 'scope and diagnose difficult problems like intermittent events, signal fluctuations or drift. Extend your arsenal of troubleshooting capabilities with the new Fluke Biomedical 190M Medical ScopeMeter Portable Oscilloscope, designed to meet the demands of field service professionals.





Included accessories

VPS410-R Voltage probe set, 10:1, 300 MHz, one set red

VPS410-G Voltage probe set, 10:1, 300 MHz, one set gray

VPS410-B Voltage probe set, 10:1, 300 MHz, one set blue

VPS410-V Voltage probe set, 10:1, 300 MHz, one set green

EBC290 External battery charger for BP290 and BP291

SW90W FlukeView Software for Windows (full version)

C290 Hard shell protective carrying case for 190 Series II BP291 Li-Ion battery pack, 4800 mAh

MA190 Medical Accessory Kit

Optional accessories

VPS410-R Voltage probe set, 10:1, 300 MHz, one set red

VPS410-B Voltage probe set, 10:1, 300 MHz, one set blue

TL175 TwistGuard™ safetydesigned test leads set (1 red, 1 black)

EBC290 External battery charger for BP290 and BP291

SW90W FlukeView Software for Windows (full version)

C290 Hard shell protective carrying case for 190 Series II

BP290 Li-Ion battery pack, 2400 mAh MA190 Medical Accessory Kit

Key features

- Two or four electrically-isolated inputs
- Fast sampling rate, up to 2.5 GS/s on two channels simultaneously with up to 400 ps resolution
- Deep memory: 10,000 samples per channel waveform capture so you can zoom in on the details
- Dedicated 5,000 count digital multimeter in two-channel model
- Quad meter measurements via scope BNC inputs in four channel model
- Connect-and-View[™] trigger for intelligent, automatic triggering on fast, slow and even complex signals
- Frequency spectrum using FFT-analysis
- High-resolution, non-interlaced video
- · Smart averaging
- ScopeRecord[™] roll mode gives 30,000 points per input channel and capture waveform sample data for up to 48 hours
- TrendPlot[™] trend measurement readings for up to 22 days
- Advanced automatic measurements, power (Vpwm, VA, W, PF) and time (mAs, V/s, w/s)
- Two USB ports make it easy to transfer data to a PC and store unlimited waveforms, screen captures and instrument setups on USB memory devices
- New high-performance Li-ion battery technology delivers the longest battery life on the market
- Charge spare battery door for quick swaps in the field
- Security slot locks down oscilloscope with Kensington lock while unattended
- Environmentally tested to meet IP-51 and withstand a 3 g vibration or 30 g shock





One device. Endless possibilities.

The RaySafe 452. As versatile as you are.

The RaySafe 452 is a powerful survey meter that measures ionizing radiation in a wide variety of applications, including finding spilled isotopes, and measuring scattered radiation from X-ray machines and linear accelerators.

Spend more time on measurements and less time on settings. Just turn on the instrument and within a few seconds you are ready to measure. The RaySafe 452 does not require any corrections or manual settings, letting you focus on radiation protection rather than set-up.

The intuitive interface shows all parameters in one view. All measurement data is stored automatically, and the included PC software RaySafe View provides easy data transfer for further analysis and data storage.

One device for every situation means less to carry, learn and administrate. That equals less expense, more efficiency and time savings.

Technology

The measurement technology of the RaySafe 452 is based on a combination of a silicon sensor cluster and a Geiger-Müller pancake. The instrument has two interchangeable lids (depending on model) to switch between air kerma, ambient dose equivalent and counts. This design makes it a versatile instrument with a wide and flat energy response along with high sensitivity and a quick response time.

Models

The RaySafe 452 comes in three different models.

	R/Gy/rad	Sv/rem	cps / cpm
RaySafe 452	•	•	•
RaySafe 452 Air Kerma	•		
RaySafe 452 Ambient		•	

Key features

- Broad application range
- Compliant with IEC 60846-1
- IP 64 (dust proof and water resistant)
- Automatic data storage
- PC software connectivity
- USB charging
- Measures alpha, beta, gamma,
- · Alarm threshold setting
- Built for indoor and outdoor applications

Typical applications

- X-ray tube leakage
- X-ray wall leakage
- Scattered room radiation
- Contamination measurements
- Environmental radiation
- Non-destructive testing



Biomedical

Technical specifications

General

Safety standard	Complies with IEC 61010-1:2010, pollution degree 2
Radiation meter standard	Complies with IEC 60846-1:2009, except EMC which complies with IEC 61326-1:2012, and except alarm sound level
Dimensions	250 x 127 x 83 mm (9.8 x 5.0 x 3.3 inches)
Weight	0.8 kg (1.7 pounds)
Display	240 x 400 pixel color LCD, sunlight readable, backlit
Rate alarm	65 dB(A) at 30 cm (12 inches)
Operating temperature	-20 - +50 °C (-4 - +122 °F)
Storage temperature	-30 – +70 °C (-22 – +158 °F)
Battery charging temperature	+10 - +40 °C (+50 - +104 °F)
Atmospheric pressure	70 – 107 kPa, altitude up to 3000 m (10,000 ft)
IP code	IP64 (dust proof and water resistant) according to IEC 60529:1989-2013, with lid mounted, seals intact and nothing connected to USB connector
Humidity, without lid	< 90 % relative humidity, non-condensing
Battery life	Up to 100 h
Battery	Built-in rechargeable lithium-ion, 2550 mAh
Connector	USB micro (5 V DC, 1.3 A), for communication and charging
Mounting	Standard 1/4" tripod thread on handle
Data storage	4000 stored measurements and 10 days of dose rate log with 1 s resolution
Software	RaySafe View (for remote control, analysis and data export)

Radiology

Ambient dose equivale	nt, H*(10)		
Range	0 μSv/h – 1 Sv/h (0 μrem/h – 100 rem/h)		
Rate resolution	0.01 μSv/h (1 μrem/h) or 3 digits		
Dose resolution	0.1 nSv (0.01 µrem) or 3 digits		
Energy range	16 keV – 7 MeV		
Energy response ¹	> 20 μSv/h (2 mrem/h) and T < 30 °C (86 °F)	±15 %, 20 keV – 5 MeV ±25 %, < 20 keV or > 5 MeV	
	otherwise	±20 %, 20 keV – 1 MeV -25 % – +150 %, < 20 keV or > 1 MeV	
Minimum X-ray pulse length ²	5 ms at T < 30 °C (86 °F)		
Minimum linac frequency ^{2,3}	100 Hz at T < 30 °C (86 °F)		
Rate response time	"2 s to detect a step from 0.2 to 2 μSv/h (20 to 200 μrem/h)		
IEC 60846-1 energy range ⁴	20 keV – 2 MeV, angle of incidence ±45°		
IEC 60846-1 dose rate range ⁴	1 μSv/h – 1 Sv/h (100 μrem/h – 100 rem/h), non linearity < ±10 %		
IEC 60846-1 dose range ⁴	1 μSv – 24 Sv (100 μrem – 2.4 krem), coefficient of variation < 3 %		
Units	Sv rem (1 rem = 1/100 Sv)		

Air kerma, K _{air}		
Range	0 μGy/h – 1 Gy/h (0 μR/h – 114 R/h)	
Rate resolution	0.01 μGy/h (1 μR/h) or 3 digits	
Dose resolution	0.1 nGy (0.01 μR) or 3 digits	
Energy range	30 keV – 7 MeV	
Energy response ¹	> 20 µGy/h (2.3 mR/h) and T < 30 °C (86 °F)	±15 %, 30 keV – 5 MeV ±25 %, 5 MeV – 7 MeV
	otherwise	±30 %, 30 keV – 1 MeV -25 % – +120 %, 1 MeV – 7 MeV
Minimum X-ray pulse length ²	5 ms at T < 30 °C (86 °F)	
Minimum linac frequency ^{2,3}	100 Hz at T < 30 °C (86 °F)	
Rate response time	$^{\sim}2$ s to detect a step from 0.2 to 2 μ Gh/h (23 to 230 μ R/h)	
Units	Gy rad (1 rad = 1/100 Gy) R (1 R = 1/114.1 Gy)	

Mean photon energy, Ē	
Range	20 keV – 600 keV
Uncertainty	10 % at < 100 keV, 20 % otherwise
Defining standard	ISO 4037-1:2019
Minimum dose rate ⁵	20 μ Sv/h (2 mrem/h) or 20 μ Gy/h (2.3 mR/h), at T < 30 °C (86 °F)

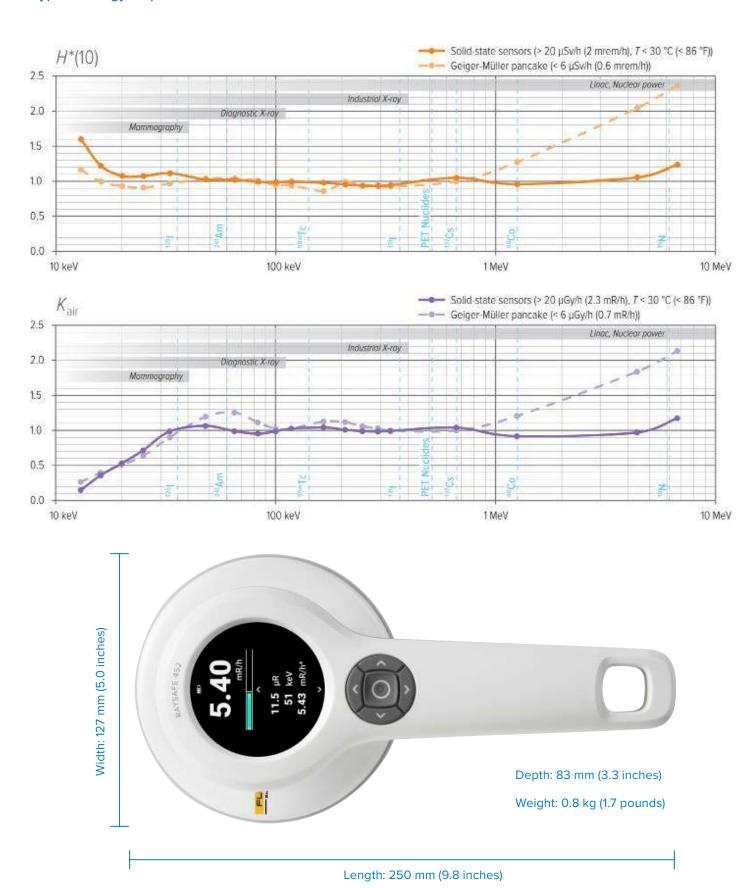
Counter (α, β, γ)				
Detector type	Geiger-Mül	Geiger-Müller pancake		
Window	Mica, 1.5 – 2	Mica, 1.5 – 2 mg/cm ²		
Sensitive area	15.55 cm ² , k	15.55 cm ² , behind 79 % open steel grid		
Range	0 cps – 20 k	0 cps – 20 kcps (0 cpm – 1.2 Mcpm)		
Rate resolution	0.1 cps (1 cp	0.1 cps (1 cpm) or 3 digits		
Counter resolution	1 count or 3	1 count or 3 digits		
Dead time correction	Automatic,	Automatic, linearity within -10 % – +30 %		
Typical background at 0.1 μSv/h	0.5 cps (30 cpm) 6 cps / μGy/h (3000 cpm / mR/h)			
Typical gamma sensitivity, 137Cs				
Rate response time	~2 s to detect a step from 1 to 10 cps (60 to 600 cpm)			
Units	cps cpm (1 cpm = 1/60 cps)			
2π emission sensitivity ⁶	Radionu- clide	Decay (E _{max})	Typical efficiency	
	14C	β ⁻ (0.16 MeV)	15 %	
	⁶⁰ Co	β ⁻ (0.32 MeV)	31 %	
	36CI	β ⁻ (0.71 MeV)	43 %	
	⁹⁰ Sr / ⁹⁰ Y	β ⁻ (0.55 / 2.28 MeV)	49 %	
	²³⁹ Pu	α (5.16 MeV)	26 %	
	²⁴¹ Am	α (5.49 MeV)	26 %	

Footnotes

- The instrument uses a Geiger-Müller pancake at low rates and a cluster of solid-state sensors at high rates. The rate where the solid-sate sensors are fully engaged gradually increase with temperature, for temperatures above 30 °C (86 °F).
- 2. Limit where the response is within ±20 % of the response at continuous radiation. Above 30 °C (86 °F) the instrument's ability to handle low linac pulse rates and short X-ray pulses gradually declines with increasing temperature.
- 3. Refers to the microwave pulse repetition frequency of typical medical linear accelerators. Each pulse has a typical duration of a few μ s.
- 4. Ranges where the instrument fulfills IEC 60846-1:2009.
- 5. Above 30 °C (86 °F) the minimum dose rate gradually increases with increasing temperature.
- Measured at 3 mm distance between instrument housing (without lid) and wide area class 2 sources according to ISO 8769:2010.



Typical energy response



Ordering information

The system includes

Instrument with mounted lids (depending on model). Power supply + plugs, 5m USB cable, Printed user manual and quick guide, calibration certificate, cardboard box with fitted foam.

Optional accessories

• Heavy duty case with fitted foam

Service Program

The RaySafe Service Program ensures a predictable, annual expense to keep your instrument performing and looking like new. This optional service program will keep your RaySafe 452 Survey Meter working accurately and efficiently through annual checks and calibrations, extends the instrument hardware warranty.

Fluke Biomedical regulatory commitment

As a medical test device manufacturer, we recognize and follow certain quality standards and certifications when developing our products. We are ISO 9001 and ISO 13485 medical device certified and our products are:

- CE certified, where required
- NIST and PTB traceable calibration
- UL, CSA, ETL certified, where required
- NRTL certified, where required. For example: UL, CSA, ETL, MET
- NRC compliant, where required
- Environmental certified, where required.
 For example: RoHS, REACH





Visit **raysafe.com** or **flukebiomedical.com** for videos, user manual, RaySafe View software and other information.

ASM-990

Advanced Survey Meter



The ASM-990 series can detect alpha, beta, gamma, or x-ray radiation within an operating range of 1 μ R/hr to 1 R/hr (1 to 5,000,000 CPM), depending on the selected probe (Geiger-Mueller, neutron, proportional counter, scintillation). With the proper probe combination, this meter can be used as a general survey meter, an area monitor, a wipe-test counter, and a contamination monitor.

Designed to meet the high-technology requirements of health physics, medical physics, and nondestructive testing applications, the ASM-990 Series is well-suited for a wide range of end users, including: Radiation safety officers (RSO), nuclear medicine laboratories, diagnostic x-ray and hospital emergency room technicians, environmental health physicists, and emergency responders.



Key features

- Auto-scaling measurement of rate and dose simultaneously, with the capability to record peak rate
- Survey Mode data-logging feature allows user to store up to five separate survey sequences
- Saved data can be uploaded to a PC via included Infrared Data (IrDA) transmitter
- Easy-to-use multifunction keypad for intuitive menu navigation
- Backlit analog/digital LCD display with full-range audio output capability
- Barcode scanner (optional)
- Auto power-down feature extends battery life

Specifications

ASM-990 and ASM-992	SM-990 and ASM-992		
Operating modes	Rate		
	Integrate		
	Scaler (dual option): "Based On Measurement" or "Based On Time"		
	Timed Peak Hold		
	Data Logging		
Operating rate ranges (dependent on selected probe)	μR/hr, mR/hr, R/hr, μrem/hr, mrem/hr, rem/hr, μSv/hr, mSv/hr, Sv/hr, CPM, CPS, DPM 99mTc, DPS1311, Bq 1251, kBq 1231, MBq 201Tl, μCi 67Ga, mCi18F, Ci 57Co		
	$\mu R, mR, R, \mu rem, mrem, rem, \mu Sv, mSv, Sv, C$ (counts), kC, MC, D (distintigrations), kD 99mTc, MC 131l		
	Complementary units in the integrade mode with the integrated time value in seconds		
Accuracy (dependent on selected probe)	Within 10 % of reading between 10% to 100% of full scale indication on any range, exclusive of typical energy dependence.		
Detector	Accepts GM detectors and scintillation probes operating at high voltages between 500 V and 1300 V		
Temperature range	-10 °C to 50 °C (14 °F to 122 °F)		
Relative humidity	0 % to 95 %, non-condensing		

Optional accessories

990-IR-USB USB Port IrDA Adapter 990CC Carrying Case 990WM Wall Mounting Bracket 990PH Probe Holder for 489-110D 990UPH Universal Probe Holder 990SH Soft-Sided Holster 990SA Shoulder Strap Assembly

Note: The shoulder strap assembly is only available for the ASM-993 and must be ordered with the instrument and factory installed.

Ion Chamber Survey Meter with Beta Slide



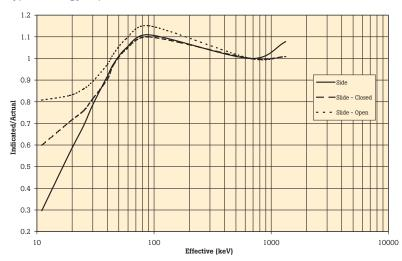


The auto-ranging 451B measures radiation rate and accumulated dose from beta, gamma and X-ray radiation sources. The 451B's site surveying capabilities make it well suited for a wide range of end users, including police and fire departments, X-ray manufacturers, government agencies, state inspectors, emergency response and HAZMAT teams, nuclear medicine labs, hospital radiation safety officers, and nuclear power workers.

The ion-chamber detector allows for a fast response time to radiation from leakage, scatter beams and pinholes. Additionally, the low-noise chamber bias supply provides for fast background settling time. A sliding beta shield serves as an equilibrium thickness for photon measurements and enables beta discrimination.

The digital display features an analog bar graph, 2.5 digit digital readout, low battery and freeze (peak hold) mode indicators, and an automatic backlight function. User controls consist of an ON/OFF button and a MODE button. The case is constructed of lightweight, high-strength materials and is sealed against moisture. The RS-232 interface can be connected directly to a computer for use with the Excel add-in for Windows® (451EXL), enhancing the functionality of the instrument. This software allows for data retrieval, user parameter selection and provides a virtual instrument display with audible (requires sound card) and visual alarm indication.

Typical energy dependence



Key features

- High sensitivity measurement of rate and dose simultaneously with the capability to record peak rate
- Auto-ranging and auto-zeroing
- RS-232 communications interface with optional Windows-based Excel add-in for data logging
- Ergonomic, anti-fatigue handle with replaceable grip, wrist strap and tripod mount
- Programmable flashing LCD display and audible alarm
- Easily-accessible battery door (operated by two 9-volt alkaline batteries) on the outside of the bottom case
- Available with dose equivalent energy response (SI units)
- Shoulder strap and handle that can be easily decontaminated (Nuclear power plant specific unit)

Optional accessories

451EXL 451 Assistant for Excel, includes RS-232 interface cable 190HPS Single Unit Carrying Case 450UCS Check Source, 238Uranium, 0.064 μ Ci, impregnated 2 x 2 in yellow card

62-103 Check Source, 137Cs, 10 μ Ci. Flat disc, 1 inch diameter

Due to recent international airline shipping policies/restrictions, radioactive Check Source will not be shipped with the main unit outside US.





The auto-ranging 451P features a pressurized ion chamber, providing enhanced sensitivity (μ R resolution) and improved energy response to measure radiation rate and dose from X-ray and gamma sources. Originally designed to measure leakage and scatter around diagnostic X-ray and radiation therapy suites, the 451P's site surveying capabilities make it well-suited for a wide range of end users, including X-ray manufacturers, government agencies, state inspectors, biomedical technicians and maintenance technicians for airport baggage scanners.

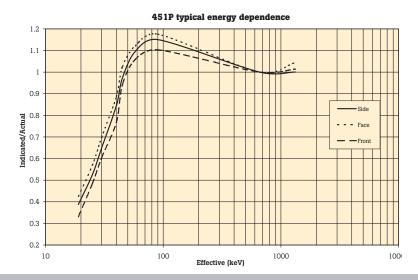
The ion chamber detector allows for a fast response time to radiation

from leakage, scatter beams and pinholes. Additionally, the low-noise chamber bias supply provides for fast background settling time.

The digital display features an analog bar graph, 2.5 digit digital readout, low battery and freeze (peak hold) mode indicators, and an automatic backlight function. User controls consist of an ON/OFF button and a MODE button. The case is constructed of lightweight, high strength materials and is sealed against moisture. The RS-232 interface can be connected directly to a computer for use with the Excel add-in for Windows (451EXL), enhancing the functionality of the instrument. This software allows for data retrieval, user-parameter selection and provides a virtual instrument display with audible (requires sound card) and visual alarm indication.

Typical energy dependence

 $^{\rm 16}\mbox{Nitrogen}$ gamma rays are 110 % to 120 % of indicated readings as determined at the University of Lowell.



Key features

- High sensitivity µR measurements of rate and dose simultaneously with the capability to record peak rate
- Ergonomic, anti-fatigue handle with replaceable grip, wrist strap and tripod mount
- Easily-accessible battery door (operated by two 9-volt alkaline batteries) on the outside of the bottom case
- RS-232 communications interface with optional Windows-based Excel add-in for data logging
- Available with dose equivalent energy response (SI units)
- Shoulder strap and handle that can be easily decontaminated (Nuclear power plant specific unit)

Optional accessories

451EXL 451 Assistant for Excel, includes RS-232 interface cable 190HPS Single Unit Carrying Case 62-103 Check Source, ^{137}Cs , 10 μCi . Flat disc, 1 inch diameter Due to recent international airline shipping policies/restrictions, radioactive "Check Source" will not be shipped with the main unit outside US.

Fluke Biomedical CarePlans

Priority services to keep you up and running



Look for the CarePlans logo in this catalog for products with available extended service and support plans. Fluke Biomedical's CarePlan packages offer comprehensive priority service and support to help you get the most out of your test equipment investments. Our CarePlan members enjoy priority bench service, extended warranties, value pricing on services, VIP technical support, expedited return shipping, productivity consultation services, educational training and more. Take advantage of CarePlan priority service and support and let us take care of you.

CarePlans are only available in the United States.





Choose the best plan for you	Gold	Silver
First-on-bench priority service	•	•
Discounts on additional service requests	•	•
Turn-around time for repair	7 days	10 days
Turn-around time for calibration	3 days	3 days
Operational upgrades	•	•
Accredited calibration to manufacturer's specifications	•	•
Coverage options for up to 3 years	•	•
One-year extended warranty beyond your original factory warranty. No-cost repair service	•	
No cost repair service	•	
No cost calibration	•	•
Coverage options for up to 3 years	•	•







Global service and calibration

World-class facilities. World-class service.





Fluke Biomedical's Global Calibration Lab is NVLAP Lab Code 200566-0 accredited, adheres to ISO 17025:2005, ANSI Z540, Mammography MQSA and CNSC, and is traceable to national and international standards.

CarePlan options: Fluke Biomedical's CarePlan packages offer comprehensive priority service and support to help you get the most out of your test equipment investments. As a member enjoy priority service, extended warranties, value pricing on service, VIP technical support, expedited return shipping and more.

Calibration beam specifications

adionuclide calibrations			
Radionuclide sources	Minimum rate	Maximum rate	
2000 Ci Cs-137	0.02 R/hr	850 R/hr	
20 Ci Cs-137	0.1 mR/hr	4 R/hr	
4 Ci Cs-137	0.5 mR/hr	1 R/hr	
500 mCi Cs-137	0.04 mR/hr	150 mr/hr	

Calibrate the following

- Area monitors
- Blood pressure simulators
- Defibrillators/External pace Maker analyzers
- Densitometers
- Diode detectors
- Dosimeters
- Electrical safety analyzers
- Incubator analyzers
- Ion chambers
- IV pump analyzers
- kVp meters
- mAs meters
- Electrical multimeters
- Oscilloscopes
- Patient simulators
- Pressure meters/Parameter testers
- Radiation multimeters
- Sensitometers
- SpO2 simulators/Analyzers
- Thermometers
- Test lungs
- Ultra sound analyzers
- Velometers
- Ventilators/Gas flow analyzers

Contact information

Service Center/Repair/Calibration US

Fluke Corporation, Building 3 2 Science Road

Glenwood, Illinois 60425

Tel: 1-440-248-9300; option 4 for calibration and repair

Toll free: 1-800-850-4608

-mail

globalcal@flukebiomedical.com

Service Center/Repair/Calibration Europe

Fluke Biomedical Europe

Science Park Eindhoven 5110, 5692EC Son. The Netherlands

Tel: +31 (40) 267 5435

Fax: +31 (40) 267 5436

Email: servicedesk@fluke.nl www.flukebiomedical.com

Ordering information



Defibrillators

Impulse 6000D Defibrillator Analyzer

IMPULSE 6000D United States, 120 V IMPULSE 6000D-01 Schuko IMPULSE 6000D-02 United Kingdom IMPULSE 6000D-03 Japan IMPULSE 6000D-04 Australia IMPULSE 6000D-05 India IMPULSE 6000D-06 Brazil



Impulse 7000DP Defibrillator/ Transcutaneous Pacemaker Analyzer

IMPULSE 7000DP United States, 120 V IMPULSE 7000DP-01 Schuko IMPULSE 7000DP-02 United Kingdom IMPULSE 7000DP-03 Japan IMPULSE 7000DP-04 Australia IMPULSE 7000DP-05 India IMPULSE 7000DP-06 Brazil

Impulse 7000DP Defibrillator/ Transcutaneous Pacemaker Analyzer with test automation

TA-IMP7KDP United States, 120 V TA-IMP7KDP-01 Schuko TA-IMP7KDP-02 United Kingdom TA-IMP7KDP-03 Japan TA-IMP7KDP-04 Australia TA-IMP7KDP-05 India TA-IMP7KDP-06 Brazil

Impulse 7000DP Defibrillator/Transcutaneous Pacemaker Analyzer with Impulse 7010 and test automation

TA-IMP7K/7010US United States, 120 V TA-IMP7K/7010SHK Schuko TA-IMP7K/7010UK United Kingdom TA-IMP7K/7010JPN Japan TA-IMP7K/7010AUS Australia TA-IMP7K/7010BRA Brazil

Electrosurgery analyzers



QA-ES Series III Electrosurgery Analyzers

Electrosurgery Analyzers

QA-ES MK III

QA-ES MK III – 01 United Kingdom

QA-ES MK III – 02 United Kingdom

QA-ES MK III – 03 Japan

QA-ES MK III – 04 Australia

QA-ES MK III – 05 Brazil

QA-ES Series III Electrosurgery Analyzers with test automation

TA-QA-ES MK III United States TA-QA-ES MK III Schuko TA-QA-ES MK III United Kingdom TA-QA-ES MK III Japan TA-QA-ES MK III Australia TA-QA-ES MK III Brazil

Non-wireless version are available with and without test automation.

Digital pressure meters

DPM4 - 1H DPM4 - 1G DPM4 - 2H DPM4 - 2G DPM2Plus DPM1B

SigmaPace 1000 External Pacemaker Analyzer

SigmaPace 1000 United States 120 V SigmaPace 1000 Japan SigmaPace 1000 Schuko SigmaPace 1000 United Kingdom

Infusion pump analyzers



IDA-5 One-Channel Infusion Device Analyzer

IDA-5/1 US120V United States, 120 V IDA-5/1 AUS250V Australia, 250 V

IDA-5/1 DEN250V Denmark 250 V

IDA-5/1 SHK250V Shuko, 250 V

IDA-5/1 ISR250V Israel, 250 V IDA-5/1 ITAL250V Italy, 250 V IDA-5/1 IND250V India, 250 V IDA-5/1 SWZ250V Switzerland, 250 V IDA-5/1 UK250V, United Kingdom, 250 V IDA-5/1 BRAZ230V, Brazil, 230 V

IDA-5 Two-Channel Infusion Device Analyzer

IDA-5/2 US120V, United States, 120 V IDA-5/2 AUS250V, Australia, 250 V IDA-5/2 DEN250V, Denmark, 250 V IDA-5/2 SHK250V, Shuko, 250 V IDA-5/2 ISR250V, Israel, 250 V IDA-5/2 ITAL250V, Italy, 250 V IDA-5/2 IND250V, India, 250 V IDA-5/2 SWZ250V, Switzerland, 250 V IDA-5/2 UK250V, United Kingdom, 250 V IDA-5/2 BRAZ230V, Brazil, 230 V

IDA-5 Four-Channel Infusion Device Analyzer

IDA-5/4 US120V, US, 120 V IDA-5/4 AUS250V, Australia, 250 V IDA-5/4 DEN250V, Denmark, 250 V IDA-5/4 SHK250V, Shuko, 250 V IDA-5/4 ISR250V, Israel, 250 V IDA-5/4 ITAL250V, Italy, 250 V IDA-5/4 SWZ250V, India, 250 V IDA-5/4 SWZ250V, Switzerland, 250 V IDA-5/4 UK250V, United Kingdom, 250 V IDA-5/4 BRAZ230V, Brazil, 230 V

IDA-1S One-Channel Infusion Device Analyzer

IDA-1S One-Channel Infusion Device Analyzer

Electrical safety analyzers

ESA609 Electrical Safety Analyzer

ESA609-US Electrical Safety Analyzer, United States

ESA609-02-EUR Electrical Safety Analyzer, Europe

ESA609-01-FR Electrical Safety Analyzer France ESA609-06-UK Electrical Safety Analyzer, United Kingdom

ESA609-05-AUS Electrical Safety Analyzer, Australia

ESA609-07-SWISS Electrical Safety Analyzer, Switzerland

ESA609-03-ISR Electrical Safety Analyzer, Israel

ESA609-11-BRAZIL Electrical Safety Analyzer, Brazil 230 V ESA609-12-INDIA Electrical Safety Analyzer,

India ESA609-09-Japan Electrical Safety Analyzer,

Japan
ESA609-08-THAI Electrical Safety Analyzer,

Thailand 230 V ESA609-US W/ADAPT, ESA609-US W/ADAPT,

Electrical Safety Analyzers, United States

ESA612 Electrical Safety Analyzer

ESA612 United States, 115 V 20 A
ESA612-02 Europe, 230 V
ESA612-01 France, 230 V
ESA612-03 Israel, 230 V
ESA612-05 Australia, 230 V
ESA612-06 United Kingdom, 230 V
ESA612-07 Switzerland, 230 V
ESA612-08 Thailand, 230 V
ESA612-09 Japan, 100 V
ESA612-10 North America, 220 V
TA-ESA612-US United States, 115 V 20 A w/Test

AutomationTA-ESA612-EUR Europe, 230 V w/ Test Automation

TA FCACAO ED F

TA-ESA612-FR France, 230 V w/Test Automation TA-ESA612-ISR Israel, 230 V w/Test Automation TA-ESA612-AUS Australia, 230 V

w/Test Automation

TA-ESA612-UK United Kingdom, 230 V w/Test Automation



TA-ESA612-SWI Switzerland, 230 V w/Test Automation TA-ESA612-THAI Thailand, 230 V w/Test Automation TA-ESA612-JAPAN Japan, 100 V w/Test Automation TA-ESA612-NA220V North America, 220 V, w/Test Automation

ESA614 Electrical Safety Analyzer ESA614-US United States, 115 V

ESA615 Electrical Safety Analyzer ESA615-US United States, 115 V

ESA620-02-EUR Europe, 230 V

ESA615-01-FR France/Belgium, 230 V ESA615-03-ISR Israel, 230 V ESA615-05-AUS Australia, 230 V ESA615-06-UK United Kingdom, 230 V ESA615-07-SWISS Switzerland, 230 V ESA615-08-THAI Thailand, 230 V ESA615-11-BRAZ Brazil, 230 V ESA615-09-JAPAN Japan, 100 V ESA615-12-INDIA India, 250 V ESA615-10-NA220V North America, 220V TA-ESA615-USA ESA615 United States 115 V w/

Test Automation TA-ESA615-EUR ESA615 Europe, 230 V w/Test Automation

TA-ESA615-FR ESA615 France/Belgium 230V w/ Test Automation

TA-ESA615-ISR ESA615 Israel 230 V w/Test Automation

TA-ESA615-AUS ESA615 Australia 230 V w/Test Automation

TA-ESA615-SWISS ESA615 Switzerland 230V w/

Test Automation TA-ESA615-UK ESA615United Kingdom 230V w/

Test Automation TA-ESA615-THAI ESA615 Thailand 230 V

w/Test Automation

TA-ESA615-BRAZ ESA615 Brazil 230 V w/Test Automation

TA-ESA615-JAPAN ESA615 Japan 100 V w/Test Automation

TA-ESA615-12-INDIA ESA615 India 230V w/Test Automation

TA-FSA615-NA220V FSA615 North America 220 V w/Test Automation

ESA620 Electrical Safety Analyzer

ESA620 United States, 115 V, 20 A ESA620-02 Europe, 230 V ESA620-01 France, 230 V ESA620-03 Israel, 230 V ESA620-05 Australia, 230 V ESA620-06 United Kingdom, 230 V ESA620-07 Switzerland, 230 V ESA620-08 Thailand, 230 V ESA620-10 230VBRAZ Brazil, 230 V TA-ESA620-USA ESA620 United States 115V 20A w/Test Automation TA-ESA620-EUR ESA620 Europe, 230 V w/Test Automation TA-ESA620-FR ESA620 France 230 V w/Test Automation TA-ESA620-ISR ESA620 Israel 230 V w/Test Automation TA-ESA620-AUS ESA620 Australia 230V w/Test

TA-ESA620-SWI ESA620 Switzerland 230V w/

Test Automation TA-ESA620-UK ESA620 United Kingdom 230V w/Test Automation

Vital signs simulators

ProSim 8 Vital Signs Simulators ProSim 8 ProSim SPOT ProSim SpO₂ Test Module ProSim RAINBOW ProSim Rainbow Sensor ProSim 4 Vital Signs Simulators ProSim 4 ProSim 3 Vital Signs Simulators ProSim 3 ProSim 2 Vital Signs Simulators ProSim 2

SPOT Light

SPOT Light SpO2 Tester



Gas flow analyzers

VT650 Gas Flow Analyzer VT900A Gas Flow Anallyzer VT650/ACCU LUNG II VT900A/ACCU LUNG II VT900A + VAPOR VT900A + VAPOR with ACCULUNG II VT900A + VAPOR with ACCULUNG

Neonatal test equipment

Incubator/radiant warmer analyzers

INCU II-BT Incubator Analyzer, Wireless INCU II-NO BT Incubator Analyzer, Non-Wireless



DALE40 Phototherapy Radiometer PS320 Fetal Simulator MAXO2+AE Oxygen Analyzer

ScopeMeter® Medical Oscilloscopes

190M-2 Medical ScopeMeter Portable Oscilloscope 190M-4 Medical ScopeMeter Portable Oscilloscope

Radiation safety

RaySafe 452 Radiation Survey Meter

RaySafe 452 kit measures air kerma, ambient dose equivalent and can also detect alpha and beta radiation with its' GM tube RaySafe 452 Air kerma kit specifically made for air kerma/radiation measurements RaySafe 452 Ambient kit for ambient dose equivalent measurements



Advanced Survey Meter

ASM-990 Advanced Survey Meter ASM-993 Advanced Survey Meter 489-110D GM Pancake Probe with ABS GM 451B Ion Chamber Survey Meter with Beta Slide 451B-RYR Ion Chamber Survey Meter with Beta Slide and standard chamber 451B-DE-SI-RYR Ion Chamber Survey Meter with Beta Slide and dose equivalent chamber

451P Pressurized µR Ion Chamber **Survey Meter**

451P-RYR Pressurized μR Ion Chamber Survey Meter with standard chamber 451P-DE-SI-RYR Pressurized μR Ion Chamber Survey Meter with dose equivalent chamber

Automation



Biomedical



Learn anytime, anywhere
For no-cost BMET training, go to
www.flukebiomedical.com/knowledge-center/training

Visit www.flukebiomedical.com to download product spec sheets, application notes and white papers, view webinars and how-to videos and more.

Connect with us



facebook.com/flukebiomedical



https://www.linkedin.com/showcase/fluke-biomedical



@flukebiomedical

Fluke Biomedical.

Trusted for the measurements that matter.

Fluke Biomedical 28775 Aurora Road Cleveland, OH 44139 U.S.A.

For more information, contact us at:

(800) 850-4608 or Fax (440) 349-2307 Email: sales@flukebiomedical.com Web access: www.flukebiomedical.com

©2018 Fluke Biomedical. Specifications subject to change without notice.All OEM company trademarks are implied. Printed in U.S.A. 9/2019 6011634c-en

Modification of this document is not permitted without written permission from Fluke Corporation.





